





Network cabinets and accessories





FIND ALL LATEST CATALOGUES, SPECIFICATION SHEETS, MANUALS AND OTHER INFORMATION ON OUR WEBSITE:

www.sominetworks.com



Wide range of fiber optic cabling solutions, active equipment, 19" cabinets and accessories.





CONTENTS	
COMPANY	4
FREESTANDING CABINETS 19", NA SERIES	6
STANDART WALL SERIES CABINETS	10
SN - RESIDENTIAL WALL CABINETS	12
3U-54/18 - VERTICAL MOUNT CABINET	13
VANDAL PROOF (SAFE TYPE) CABINETS	14
CABLE MANAGEMENT	16
POWER DISTRIBUTION UNITS (PDU)	18
FANS AND THERMOSTATS	20
SHELVES	22
OTHER ACCESSORIES	23





SOMI NETWORKS – is an European distributor and manufacturer of active fiber optic equipment, passive fiber optic network components, 19" cabinets and accesories.

Started in the 2004 SOMI NETWORKS was one of the first supliers of networking equipment in Eastern Europe, and since that year we managed to offer custom product solutions to our partners and distributors, and grow huge "know-how" potential.

Started as a distributor, now we can offer wide range of our own products in the area of fiber active and passive components, 19" cabinets and accessories. Some of the products are specialy designed by our engineers, to fit most demanding needs of the biggest internet providers, datacenters and other aplications.

Our main production is still based in Asia, but for custom products we have a **production lines in the center of Europe** - **Lithuania**, so we could be closer to you and offer a better reaction time.

We offer several types of 19" cabinets, and a big range of 19" accessories. Custom made solutions are also available for your specific projects needs.

We are already pending certification for our quality and environmental standarts **ISO 9001 and ISO14001.**

Our mission is to deliver our field tested solutions to the partners all over the world.







Freestanding Cabinets 19", NA series

Simple and functional:

NA series is a simple design cabinets with all popular heights from 15U to 47U, and depths from 60cm to 100cm.

The higher standart:

Glass front door, two pairs of vertical extrusions, castor and height ajustable leg sets are suplied in the basic configuration of this cabinet, so you won't have to worry about the details.

Flat pack version available:

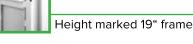
You can choose a flat pack version of it, to higher your savings on transportation costs.



Perforated roof panel, for ventilation of the cabinet.



Removable and lockable side panels, for easy and secure access.





Transportation castors comes as standart with each cabinet.

Description:

- Easy to fix concentrated distribution unit into frame.
- Popular front door with 5mm smoky grey toughened glass and vented border.
- Removable front/rear door and side panels,easy to install and maintain.
- Optional two cooling fans and four cooling fans.
- Wire path on the top and bottom can be closed, and wire holes dimentions can be changed at requestments.
- Install caster and support feet at the same time, both included in standart configuration.
- Compatible with 19" standard equipment.

Material: SPCC quality cold rolled steel. IP rating: 20

Thickness: Mounting profile: 2.0mm (3.0mm available on request) Others: 1.2mm Surface finish: Decrease, Pickling, Phosphoric, Rust prevention and parkerizing. Pure water cleaning, Static electricity painting Sizes: Width: 600, 800mm Depth: 600, 800, 1000mm

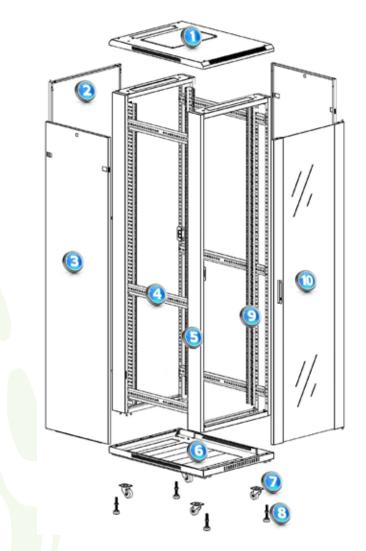
Height: 15U, 18U, 20U, 22U, 27U, 32U, 37U, 42U, 47U.

Static Loading Capacity (balanced load): 500kg





FREESTANDING CABINETS 19", NA SERIES



7. Castors

3. Side panel

5. Main frame

- 8. Legs
- 9. Two pairs of 19" rails

4. Horizontal supports

Standart Configuration

1. Top panel with cable entry

2. Rear panel/door with small lock

6. Bottom panel with cable entries

10. Glass front door



Perforated steel door with swivel handle (perforation rate 65%)

Two part perforated steel door with swivel handle (perforation rate 65%)

Plain steel door with swivel handle

Optional rear doors

Plain steel door with swivel handle

Perforated steel door with swivel handle (perforation rate 65%)

Optional accessories

Fan units

Vertical cable managers(for 800mm wide cabinets)

Plinth

Grounding units

Colors available:

RAL7035 Grey (Standard)


RAL9004 Black (on request)







FREESTANDING CABINETS 19", NA SERIES

Door options:









Glass Door

Plain steel door

Perforated door

Two part perforated door

Standart cabinet ordering information:

Part Number*	Width, mm	Depth, mm	Height, mm
15U-60/60NA	600	600	780
15U-60/80NA	600	800	780
20U-60/60NA	600	600	1005
22U-60/60NA	600	600	1095
22U-60/80NA	600	800	1095
22U-60/100NA	600	1000	1095
27U-60/60NA	600	600	1320
27U-60/80NA	600	800	1320
32U-60/60NA	600	600	1545
32U-60/80NA	600	800	1545
32U-60/100NA	600	1000	1545
32U-80/80NA	800	800	1545
32U-80/100NA	800	1000	1545
42U-60/60NA	600	600	1980
42U-60/80NA	600	800	1980
42U-60/100NA	600	1000	1980
42U-80/80NA	800	800	1980
42U-80/100NA	800	1000	1980
45U-60/60NA	600	600	2120
45U-60/80NA	600	800	2120
45U-60/100NA	600	1000	2120





FREESTANDING CABINETS 19", NA SERIES



Explanation: So with the part number 22U-60/80NA-PRP you would get 22U cabinet, 600mm wide, 800mm depth, already aligned with front perforated door, and rear perforated door.

Have special requirements for your projects? We can help here!

If you need any specific design change, or some modifications according to your projects, feel free to ask us. Our production line provides possibilities to make custom solutions according your requirements.



The most popular design of wall mounted cabinets made this model a hot seller. Superior quality, competitive pricing, great looks and functionality made these cabinets one of the market leaders.

- Welded structure makes it very sturdy and robust
- Pre-assembled structure makes installation easy and fast
- Removable and lockable side panels offers extra protection for your hardware

Standard

- Comply with ANSI/EIA RS-310-D, DIN41497 part 1, IEC297-2, DIN41494 part 7,
- GB/T3047.2-92 standard.

Feature

- Welded frame, reliable structure.
- Wall mounting installation. •
- Easy mounting installation (patent). •
- 19" standard installation.
- Removable side panels, and side locks in standart • configuration
- Cable entrances on both of top cover and bottom panel.
- 120mm fan (optional).
- Opening angle of front door is in excess of 180 degrees.

Material

SPCC cold rolled steel; Thickness: mounting profile 1.5mm, others 1.2mm. **Surface finish** Degreased, phosphoric and powdercoated. **Degree of protection** IP20 **Loading capacity** 60kg







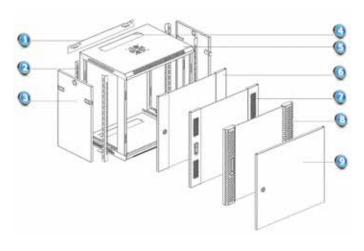
Mounting plate, for easy on wall instalation.





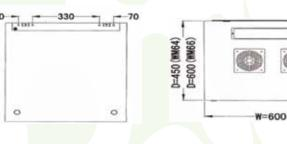
Description1.Installation backboard2.Mounting profile3.Side panels4.Cable entry plate5.Roof6.Glass door (standart)7.Glass door with side perforation (on request)**8.Glass door with vented side frames (on request)**9.Sheet steel door (optional)*

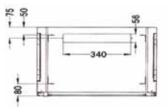
Exploded view:



* For steel front door (No.: 9 in the picture) add "ST"in the end of part number (example: 12U-60/60ST) ** Doors Nr.7 and Nr.8 are supplied on request

Drawings:





Standart cabinet ordering information:

Part Number	Height, mm	Wide, mm	Depth, mm
6U-60/45	368		450
6U-60/60	368		600
9U-60/45	501		450
9U-60/60	501		600
12U-60/45	635	600	450
12U-60/60	635		600
15U-60/45	769		450
15U-60/60	769		600
15U-60/80	769		800
18U-60/45	901		450
18U-60/60	901		600
22U-60/45	1082		450
22U-60/60	1082		600
27U-60/45	1300		450
27U-60/60	1300		600

* For steel front door (No.: 9 in the picture) add "ST"in the end of part number (example: 12U-60/60ST)



Compact enclosure with a range of small depths, perfectly suitable for residential or small office installations. Simple, functional and robust design, for the safety of your equipment.

- Welded structure makes it very sturdy and robust
- Pre-assembled structure makes installation easy and fast

Standard

- Comply with ANSI/EIA RS-310-D, DIN41497 part 1, IEC297-2, DIN41494 part 7,
- GB/T3047.2-92 standard

Feature


- Welded frame, reliable structure.
- Wall mounting installation.
- Easy mounting installation.
- 19" standard installation.
- Cable entrances on both of top cover and bottom panel.
- 120mm fan (optional).
- Opening angle of front door is in excess of 180 degrees.

Material

SPCC cold rolled steel; **Thickness:** mounting profile 1.5mm, others 1.2mm. **Surface finish** Degreased, phosphoric and powdercoated **Degree of protection** IP20 **Loading capacity** 60kg

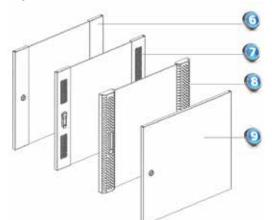


Lockable front door.



Mounting plate, for easy on wall installation.

Optional doors:



Standart cabinet ordering information:

Part Number	Height, mm	Wide, mm	Depth, mm
4U-60/40SN	280	600	400
4U-60/45SN	280		450
6U-60/15SN	368		150
6U-60/30SN	368		300
6U-60/40SN	368		400

* For steel front door (No.: 9 in the picture) add "ST"in the end of part number (example: 12U-60/60ST)

** Doors Nr.7 and Nr.8 are supplied on request

SOM

One of the slimmest solutions for your equipment. 3u-54/18 cabinet is only 180mm depth, and is very popular for residential, small office and other environments, where limited space solutions are required. Equipment is mounted vertically in 3U 19" frame, which height can be adjusted according to your equipment.

Standard

- Comply with ANSI/EIA RS-310-D, DIN41497 part 1, IEC297-2, DIN41494 part 7,
- GB/T3047.2-92 standard.

Feature

- Reliable structure.
- Wall mounting installation.
- Easy mounting installation.
- 19" standard vertical installation.
- Cable entrances on both of top cover and bottom panel.
- Opening angle of front door is in excess of 180 degrees.

Material

SPCC cold rolled steel; **Thickness:** mounting profile 1.5mm, others 1.2mm. **Surface finish** Degreased, phosphoric and powdercoated. **Degree of protection** IP20 **Loading capacity** 20kg









Standart cabinet ordering information:

Part Number	Height, mm	Wide, mm	Depth, mm
3U-54/18SN	400	540	180





Vandal proof (safe type) cabinets

Vandal proof cabinets usually are made on request, with your desired dimensions, cable entrances, fan places and other options.

In the table bellow you will find few common options of these cabinets, but any other dimensions can be produced on your request, even with quantity 1pcs.

Vandal proof cabinets are equiped with extra strong locking system, to ensure the safety of your equipment. These cabinets don't have a luxurious looks like standart network/server cabinets, but as all tough environment equipment - makes it's job perfectly.

Standard

- Comply with ANSI/EIA RS-310-D, DIN41497 part 1, IEC297-2, DIN41494 part 7,
- GB/T3047.2-92 standard.

Feature

- Welded frame, extremely reliable thick steel structure.
- Wall mounting installation.
- Easy mounting installation.
- 19" standard installation.
- 120mm fan (optional).
- Opening angle of front door is in excess of 180 degrees.

Material

SPCC cold rolled steel; **Thickness:** Mounting profile 2mm, others 2mm. **Surface finish** Degreased, phosphoric and **Degree of protection** IP44 **Loading capacity** 60kg



Standart cabinet ordering information:

Part Number	Height, mm	Wide, mm	Depth, mm
9U-60/45VP	501	600	450
9U-60/60VP	501		600
12U-60/45VP	635		450
12U-60/60VP	635		600
15U-60/45VP	769		450
15U-60/60VP	769		600





Simple and functional:

The simplicity at it's best - simple though reliable design, for easy access and maintaining of your equipment.

Description:

- Stable and strong structure
- Easy to fix and maintain.
- 19 inch standard installation, and adjustable rack depth.

Material: SPCC quality cold rolled steel.

Thickness: Beams: 2mm Plinth: 1.5mm Others: 1.2mm

Static Loading Capacity: 200kg

Surface finish:

Decrease, pickling, phosphoric, rust prevention and parkerizing, pure water cleaning, static electricity painting

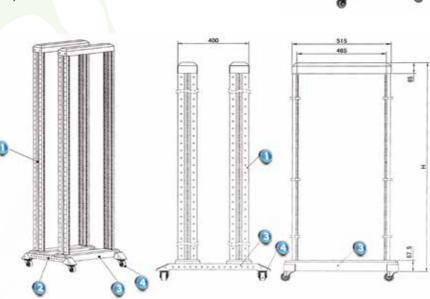
Size:

Height: 42U Width (base): 550mm Posible base Depth: 600mm, 800mm, 1000mm MAX depth between frames: 525mm, 725, 925m

Specifications:

Standart Configuration

- 1. Main frame
- 2. Plinth
- 3. Horizontal beam
- 4. Castors



Height marked 19" frame,

suitable for

server rail installation

Frame construction alows to mount

them together in

Transportation castors comes as

cabinet.

standart with each

rows.

Remark: To achieve maximum stability of the frame, we highly recommend to mount at least one item of equipment with four point mounting (betwen front and rear frames). If you don't have it - simply mount 1U shelf in the top of the frame.

Ordering information:

Part Number*	Wide, mm	Depth, mm	Height, mm	Depth, mm (between frames)	
42U-55/60		600	2050	525	
42U-55/80	550	800	2050	725	
42U-55/100		1000	2050	925	



19" horizontal cable management bars

Stee	el ring	Pla	estic ring
Part Number	Description	Part Number	Description
Pla	 19" Cable manager with 5pcs steel rings. 5pcs steel rings Ring diameter 45x45mm 		19" Cable manager with 5pcs plastc rings: • 5pcs plastic rings • Ring diameter 45x70mm • Holes in the panel plate
Part Number	Description	Part Number	r Description
CMB-03	19" Cable manager with 5pcs plastc rings:5pcs plastic ringsRing diameter 45x70mm	CMB-04	 19" Cable manager with plastic duct and cover Covered plastic duct Ring diameter 45x50mm

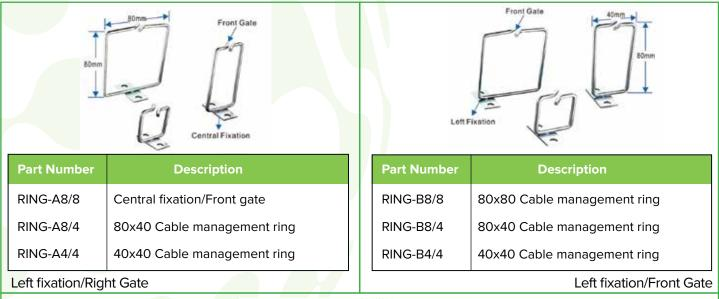


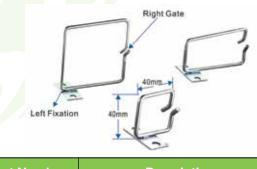


CABLE MANAGMENT

	astic ring	2	
Part Number	Description	Part Number	Description
CMB-05	19" Cable manager with 5pcs plastc rings:	RING-01L	Cable management ring, left side,
	• 5pcs plastic rings		Grey (RAL7035)*
	• Ring diameter 45x65mm	RING-01R	Cable management ring, right side,
			Grey (RAL7035)*

Cable managment rings (zinc plated steel)





Part Number	Description
RING-C8/8	80x80 Cable management ring
RING-C8/4	80x40 Cable management ring
RING-C4/4	40x40 Cable management ring
	Left fixation/Right Gate



STANDART line 19" power distribution units

These are only few of our most popular models of power distribution units (PDU), which we have adapted to our customers requirements. Don't forget to check the possible configuration table, and we will offer you the models according to your requirements.





Part Number	Description
PDU06S	19" 6x250V power distribution unit with switch
PDU08	19" 8x250V power distribution unit without switch
PDU08S	19" 8x250V power distribution unit with switch
PDU09	19" 9x250V power distribution unit without switch
PDU09S	19" 9x250V power distribution unit with switch









Part Number	Description	
PDU06CB	19" 6x250V power distribution unit with Circuit breaker	



Remark:

Most of custom designed PDU's has longer delivery times, so please make a request for a specific design. More options - French, Brazil, UK, Australia and other types of sockets, input cords, and additional modules are available on request.



STANDART LINE 19" POWER DISTRIBUTION UNITS



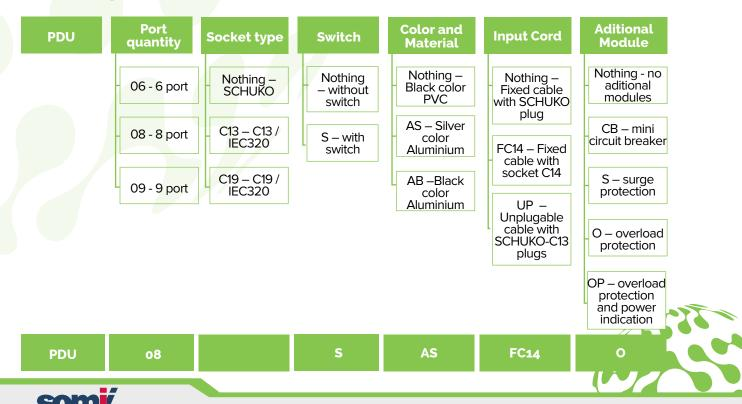
Part Number	Description		
PDU08SAS	19" 8x250V Aluminium power distribution unit with switch		
PDU08SASO	19" 8x250V Aluminium power distribution unit with switch, and over-current protection		

Technical characteristic of STANDART line PDU's:

Input characteristics	Values	Input chara	acteristics	Values
Rated input voltage	250VAC	Max outpu	t current	16A
Cable specification	3x1.5	Max outpu	It power	3.5KW
Type of input plug	Schuko, C14, C20	Product siz	ze	LXWXH=480X44.4X44.5mm (19")
Cable length	1.8m	Mounting I	length	480mm
Max input current	16A	Product co	olor	Black, Silver
Output Conectors	Schuko, C13, C19	Shell mate	erial	Plastic shell, Aluminium shell
Output quantity	6,8,9	Mounting		19" with brackets included
Output voltage	250VAC	Mounting		Horizontal installation

Product Configurator:

NETWORKS



www.sominetworks.com

19

VENT-1 – Single fan ventilation unit



Part Number	Description
VENT-1	Single fan unit (comes together with connection cable)

One fan unit for roof mounting in wall cabinets (some of them may fit two of these). These fan units comes together with Schuko input cable.

Ventilation units with two or four fans, for floor freestanding cabinets

Ordering information:



Part Number	Description
VENT-2F-600	Roof mount fan unit with 2 fans, for 600mm depth cabinets
VENT-4F-600	Roof mount fan unit with 4 fans, for 600mm depth cabinets
VENT-4F-800	Roof mount fan unit with 4 fans, for 800mm depth cabinets
VENT-4F-1000	Roof mount fan unit with 4 fans, for 1000mm depth cabinets

These fan units comes together with Schuko input cable, and mounting screws.

- Two to four fans
- For installation to the roof of the cabinet
- Voltage range 230V/50Hz (optionally 48V DC)
- Color powder coated RAL (standard RAL 7035)

2FAN-TERM – 19" Two fan ventilation unit with digital thermostat



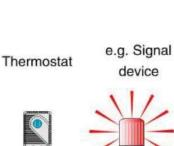
TU Tan with the month of the

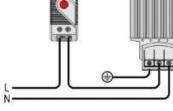
19" fan unit with two fans comes together with digital thermostat, so you can configure the required starting temperature on the display in the front.

Part Number	Description
2FAN-TERM	19" two fan unit with digital thermostat, Grey Colour(RAL 7035)
2FAN-TERM-B	19" two fan unit with digital thermostat, Black Colour(RAL 9005)



Simple, compact and functional mechanical thermostats for heating and cooling. DIN mounting, high temperature range, and small size makes it most wanted thermostat on the market. Lifetime up to 100 0000 cycles. Part Number Description TERM Thermostat for cooling, DIN mountable TERM-H Thermostat for heating, DIN mountable Thermostat Heater Thermostat e.g. Fan

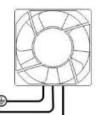


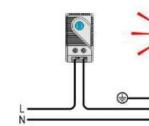


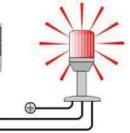
TERM - thermostats for cooling and heating











Heaters

- Pressure clamp connectors
- Dynamic heating up
- Wide voltage range
- Temperature limiting
- Energy saving
- Clip fixing
- Quick installation

These heaters are used in enclosures where damage from condensation must be prevented, or where the temperature may not fall below a minimum value. The aluminium profile heater body design has a chimney effect and distributes the heat evenly. The heaters are designed for permanent operation. Pressure clamp connectors save time and simplify installation.

Part Number	Description
SHGW60	60W DIN mountable heater
SHGW100	100W DIN mountable heater
SHGW150	150W DIN mountable heater



Depth adjustable shelves 1U fixed on four 19" mounting profiles

Made of 2 mm sheet steel, •

- 19" assembly, 1U height,
- Long supporting brackets included, •
- Four mounting ears (two in front and two in back), •
- Available depths : 250, 350, 450, 550, 650, 750 and 850 mm. .

Load rating max. 80 kg balanced load; maximum load rating decreased to 25% when mounted on front pair of vertical extrusions only (250 and 350 mm shelf depth) Colour light grey (RAL7035).

Black color on request (RAL 9005).

Part Number	Wide	Depth, mm	Height, U	Max mounting	Weight, kg
1U-25-B-2S	19"	250	1	414	2.2
1U-35-B-2S	19"	350	1	514	3.0
1U-45-B-2S	19"	450	1	614	3.8
1U-55-B-2S	19"	550	1	714	4.6
1U-65-B-2S	19"	650	1	814	5.3
1U-75-B-2S	19"	750	1	914	6.1
1U-85-B-2S	19"	850	1	1014	6.8

Shelves 2U fixed on two 19" mounting profiles

- Made of 1.5 mm sheet steel, •
- 19" assembly, 2U height •
- Two supporting ears on the front
- Available depths : 200, 300 mm
- Load rating max. 15 kg
- Colour light grey (RAL7035). Under order available black (RAL 9005).

Part Number	Wide	Depth, mm	Height, U	Weight, kg
2U-20-B-1.5	19"	200	1	1.6
2U-30-B-1.5	19"	300	1	2.2

Sliding telescopic shelves 1U fixed on four 19" mounting profiles

- Made of 1.5 mm sheet steel,
- 19" assembly,
- Four mounting ears (two in front and two in back),
- Available for cabinet depths 600, 800
- Load rating max. 50 kg,
- Colour light grey (RAL7035). Under order available black (RAL 9005).

Part Number	Wide	Depth, mm	Height, U	Weight, kg
1U-45-B-Slide	19"	250	1	4.0
1U-55-B-Slide	19"	350	1	4.8



19" Blank panels are used to close empty spaces in network or server cabinets for hot/cold aisle cooling solutions, or simply for better look of well organised cabinets.



Part Number	er Description		
1U-BLANK	1U blank panel, 19" Grey colour (RAL7035)		
2U-BLANK	2U blank panel, 19" Grey colour (RAL7035)		
3U-BLANK	3U blank panel, 19" Grey colour (RAL7035)		
4U-BLANK	4U blank panel, 19" Grey colour (RAL7035)		
5U-BLANK 5U blank panel, 19" Grey colour (RAL7035)			
*Black colour available on request			

Mounting kit (M6 screw+nut+washer)





Part Number	Description
M6	Screw, nut and washer

Grounding plate

Pure copper 19" rail with 20 grounding poins and screws to mount the grounding wires Dimensions: 485x20x5mm

A R. S.	Part Number	Description
A DE REAL	GND-01	19" Copper grounding plate with loaded earthing screws
ST. C.	GND-02	Grounding plate with loaded earthing screws, 17cm

Height adjustable feet and castors for cabinets



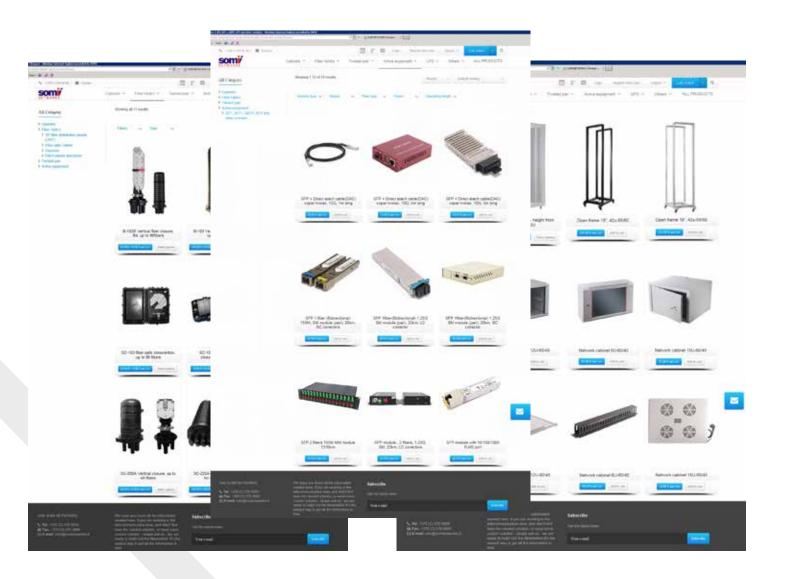
Part Number	Description
Leg	100mm height feet for floor cabinets (1pcs)
Cast	Castor for cabinets, with lock 1pcs)





FIND ALL LATEST CATALOGUES, SPECIFICATION SHEETS, MANUALS AND OTHER INFORMATION ON OUR WEBSITE:

www.sominetworks.com




Wide range of fiber optic cabling solutions, active equipment, 19" cabinets and accessories.















HEADQUARTERS:

SOMI NETWORKS, UAB Ukmerges str. 283A, LT-06313 Vilnius Company Code: 300528292 VAT Number: LT100002144113

> Phones Tel.: + 370 5 270 90 00 Fax: + 370 5 270 90 66

E-Mail info@sominetworks.com

LATVIA:

SOMI NETWORKS, SIA Jelgavas cels 20, LV-2167, Tîraine, Marupes nov. Company Code: 40003830305 VAT Number: LV 40003830305

> Phones Tel.: + 371 67 408 939 Fax: + 371 67 408 941

E-Mail sominetworks@sominetworks.lv

Due to the continuous development and progress, SOMI NETWORKS reserves the right to change products and their technical specifications without prior information.Printing errors or such changes shall not constitute grounds for compensation. All content of this catalogue is the property of SOMI NETWORKS, and is copyrighted.









info@sominetworks.com www.sominetworks.com

